

## **Math Virtual Learning**

# Kindergarten Math

April 10, 2020



Kindergarten Math Lesson: April 10

### Learning Target:


Today we are going to practice our numbers in the teens 17-18-19!

## Background: Students will be counting objects to see how many:

Students will count to see how many

### Let's Get Started:

- 1. Review counting to 20
- 2. Identify teens numbers
- 3. Watch Video:



### Warm Up

Practice singing along with this Kindergarten Class.



# Practice #1: Let's Practice

Count out loud by touching each object. How many did you count?



### Let's Find Out

How did you see it?

I saw 10 and 9 which makes 19.

Did you get 19? Good Job!



#### How Else Can You See It?

Show me another way you could see these objects.

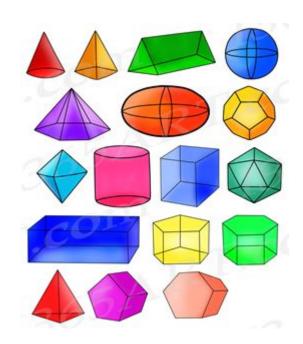
You could have seen 8 and 8 and 3 more. That makes 19.



# Practice #2: Let's Try Another One

How many shapes to you see?

How do you know?



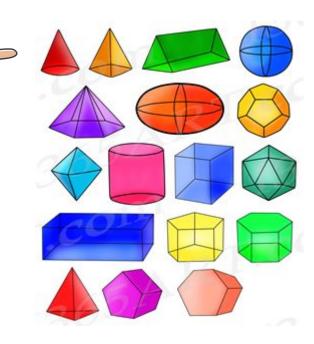
## Let's Check

How many did you count?

Did you get 17?

I counted one by one and I counted 17.

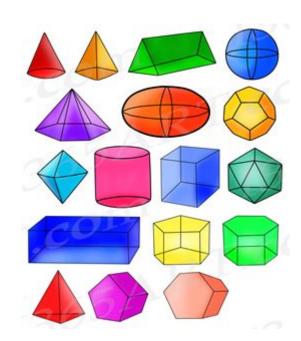
Way to go you did great!



## Give Me Another Way

Show an adult how you saw these objects.

Explain how you saw them.




## Practice #2: Let's Try One More

How do you see these utensils?



## How Many Did You See It?

I saw 3 forks and 3 more forks which makes 6.
Then I saw 6 spoons and 6 more spoons. That makes 12. 6 and 12 makes 18.



### Practice on your own:

- 1. Write your numbers from 0-20 on a sheet of paper.
- 2. Use this picture and come up with as many combinations you can.
- Share with an adult.



# Practice on your own: Watch and Practice Making Teen Numbers



### **Self Check:**

Go tell someone in your home your answers.



- 1. Was this lesson?
  - □ easy,
  - □ just right
  - □ hard
- 2. Count to 100 to someone at home.